

HYGIENIC DIAPHRAGM PUMP SOLUTIONS



FLUID & METERING

V E R S A M A T I C . C O M

## HYGIENIC DIAPHRAGM PUMP SOLUTIONS

Features & Benefits of AODD Pumps

## DUR DIAPHRAGM PUMPS ARE THE RIGHT CHOICE

## **Key Solutions Provider**

Versa-Matic has been a key solutions provider to the food process, hygienic, and pharmaceutical industries for over 30 years. Our Voice of the Customer (VOC) process has guided us to deliver exclusive patented product innovations focused on delivering product safety, reliability, and ease of use based on the needs of our customers.

Some of those valuable innovations include:

- Elima-Matic Air Distribution System; offers air efficient reliability and simple low cost maintenance
- FUSION; delivers extended flex-life and is part of the Clean-In-Place (CIP) design
- Versa-Dome Thermoplastic Diaphragms; for ease of instant and broad temperature ranges
- Versa-Sense II Leak Detection System; delivers peace of mind by reducing the change of air side product contamination while increasing pump control



## WHY CHOOSE ADDD PUMPS

AODD pumps deliver unique benefits that are unrivaled by other pump technologies, making them the clear choice for many of the worlds most challenging applications.

- **Run-dry** without damaging the pump or system
- Pump solid laden fluids without pump or product damage
- **Self-priming**, works in suction lift applications
- Deadheads safely, with no pump or product damage
- Shear sensitive, does not shear or separate product being pumped
- No electricity required, and can be fully grounded
- Low initial purchase price compared to other technologies
- **Submersible**, can be submerged completely without safety or performance issues
- Sealless design, no expensive mechanical seals or packing are required
- Variable flow and head pressures, without sophisticated controls

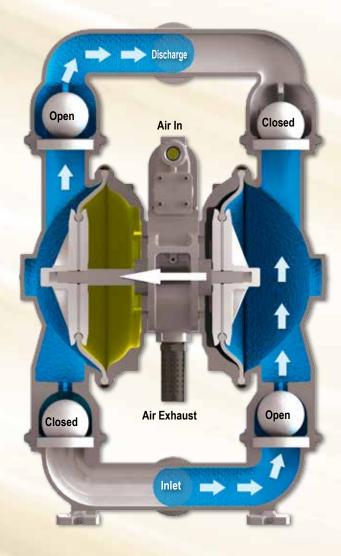


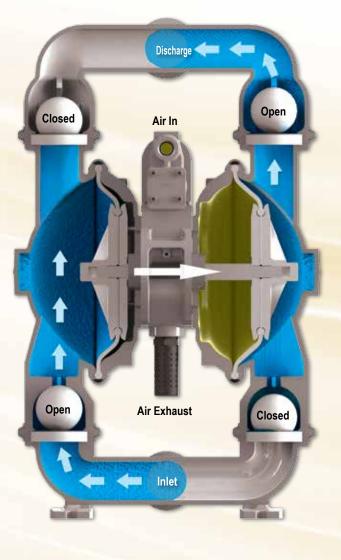
## HOW IT WORKS



= Compressed Air







## 1: SUCTION CYCLE

Compressed air fills left inner chamber, causing the opposing diaphragm to create suction, lifting the lower valve ball, pulling in fluid at inlet. Simultaneously the left chamber is in "Discharge" cycle.

## 2: DISCHARGE CYCLE

Compressed air fills right inner chamber, causing upper valve ball to openand discharge fluid. Simultaneously, the left chamber is in "Suction" cycle.





## HYGIENIC & 3A HYGIENIC PUMPS

Features & Benefits



### Clean in Place Design

32 μ-in (Ra 0.8 μ-m) or better surface finish, removable cages, and integrated plate **FUSION diaphragms** 



**Extended-life Diaphragms** Integrated plate PTFE (Fusion) & Versa-Dome



Safety & Control

Versa-Sense II leak detection system comes standard on all 3A hygienic units

Note: 3A certified units require a leak detector and come equipped with one automatically. Standard non 3A sanitary units are also available without a leak detector.



### **Exclusive Elima-Matic** Air Valve System

Delivers excellent On / Off / On reliability, longevity, and efficiency



### **Clamped Constructions**

Quick tear down and reassembly



### **Chemical Resistance Air Section Materials**

Protects against chemical attack during operation and / or the sanitation process



**Rotating Pump Stand** Allows for simple

cleaning and pump evacuation



Hygienic Tri-Clamp

**Fluid Connections** 

For quick disconnect







# HYGIENIC & 3A HYGIENIC PUMPS

Markets & Applications

Applications: Product Transfer / Tank Over, Filling Lines, Blending and Mixing, and Ingredient Injection



#### DAIRY

- Yogurt
- Butter
- Cottage Cheese Eggs
- Milk
- Coffee Cream



#### PERSONAL CARE

- Hair Gel
- Cosmetics
- Shampoo
- Antiseptics Hair dye
- Soap Perfumes
- Creams / Lotions



#### **FOOD & BEVERAGE**

- Salsa
- Chili
- Soy Sauce
- Beer & Wine
- Juice Concentrates
- Corn Oils / Syrups
- Edible Oils
- Chocolate Salad Dressing
- Mayonnaise
- Condiments



#### **PHARMACEUTICAL**

- Chemicals
- Deionized Water
- Alcohol
- Acids



The Elima-Matic sanitary pump has been designed to the 3A sanitary standards for air or hydraulically driven diaphragm pumps for milk and milk products, number 44-01.

VERSAMATIC.COM



## FDA COMPLIANT FOOD PROCESSING PUMPS

### Features & Benefits



## **Smooth Clean Casting Finish**

Electropolished to a surface finish of 150 μ-in (Ra 3.81 μ-m) internally & externally



**Exclusive Elima-Matic** Air Valve System

Delivers excellent On / Off / On reliability, longevity, and efficiency

**Hygienic Tri-Clamp** 

**Fluid Connections** 

For quick disconnect



### **Clamped Constructions**

Quick tear down and reassembly



Extended-life Diaphragms Integrated plate PTFE & Versa-Dome



**Hygienic Wing Nuts** For easy assembly

Note: Chemically resistant nickel plated aluminum air sections are standard. Polypropylene air sections are available for ½" and 1" units. Stainless steel is also available for 2" and 3" units.



#### **Chemical Resistance** Air Section Materials

Protects against chemical attack during operation and / or the sanitation process



**Dimensionally Interchange** Pumps, Parts, Air Sections For seamless upgrades







# FDA COMPLIANT FOOD PROCESSING PUMPS

Markets & Applications

Product Transfer / Tank Over, Filling Lines, Blending / Mixing, and Ingredient Injection



#### **FOOD & BEVERAGE**

- Salsa
- Flavorings

Chili

Pie Filling

Spaghetti Sauces

- Soy Sauce
- Beer
- Wine & Spirits
- Juice Concentrates
- Corn Oils / Syrups
- Chocolate
- Salad Dressing
- Barbecue Sauces
- Mayonnaise
- Syrup
- Cream Soda / Root Beer
- Confectionary Candies
- Poultry (Saline Injection)
- Pickle Relish



#### PERSONAL CARE

- Hair Gel
- Lotions
- Shampoo
- Petroleum Jelly
- Soap Creams
- Hair Dve
- Lubricants



Elima-Matic® food processing pumps are built with FDA compliant materials so they can be specified in applications requiring FDA approval.





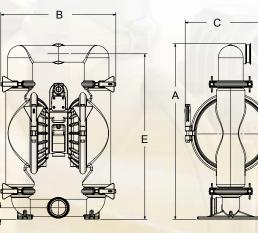
## FDA COMPLIANT & 3A HYGIENIC


## Technical Specifications

1

Offering an extensive range of products engineered to perform in your most demanding applications

PUMP GUIDE										
		FDA COMPLIANT					SANITARY		3A SANITARY	
	PUMP MODEL	E5	E1	E4	E2	E3	E4	E2	E4	E2
	Port Size (Internal)	1/2" (12.7 mm)	1" (25.4 mm)	1 1/2" (38 mm)	2" (50.8 mm)	3" (76.2 mm)	1 1/2" (38 mm)	2" (51 mm)	1 1/2" (38 mm)	2" (50.8 mm)
	Connection Size / Type	1 1/2" Tri-Clamp	1 1/2" Tri-Clamp	2" Tri-Clamp	2 1/2" Tri-Clamp	3" Tri-Clamp	1 1/2" Tri-Clamp	2" Tri-Clamp	1 1/2" Tri-Clamp	2" Tri-Clamp
	Maximum Flow Rate	0-12 gpm (0-45.4 lpm)	0-49 gpm (0-185.5 lpm)	0-71 gpm (0-268 lpm)	0-185 gpm (0-700 lpm)	0-234 gpm (0-886 lpm)	0-86 gpm (0-325 lpm)	0-179 gpm (0-677 lpm)	0-51 gpm (0-193 lpm)	0-147 gpm (0-556 lpm)
S	Solids Handling -Up to-	0.0625" (1.6 mm)	0.125" (3.2 mm)	0.187" (4.76 mm)	0.25" (7.6 mm)	0.375" (9.5 mm)	0.375" (9.5mm)	0.625" (15.9 mm)	0.375" (9.5 mm)	0.625" (15.9 mm)
TION	Displacement -Per Stroke-	0.02 gallon (0.08 liter)	0.1 gallon (0.38 liter)	0.25" gallon (.95 liter)	0.60 gallon (2.3 liter)	1.36 gallon (5.1 liter)	0.31 gallon (1.1 liter)	0.60 gallon (2.27 liter)	0.11 gallon ( 0.42 liter)	0.35 gallon (1.32 liter)
IC APPLICATIONS	Head -Up to-	100 psi (7 bar)	125 psi (8.6 bar)	125 psi (8.6 bar)	125 psi (8.6 bar)	125 psi (8.6 bar)	125 psi (8.6 bar)	125 psi (8.6 bar)	125 psi (8.6 bar)	125 psi (8.6 bar)
	Maximum Viscosity, cSt / SSU	cSt - 2,000 SSU - 9,400	cSt - 2,000 SSU - 9,400	cSt - 90,000 SSU - 415,500	cSt - 90,000 SSU - 415,500	cSt - 90,000 SSU - 415,500	cSt - 90,000 SSU - 415,500	cSt - 90,000 SSU - 415,500	cSt - 90,000 SSU - 415,500	cSt - 90,000 SSU - 415,500
HYGIENIC	Maximum Suction Lift	13' (3.9 m) Dry 22' (6.7 m) Wet	16' (4.9 m) Dry 31' (9.4 m) Wet	15' (4.5 m) Dry 25' (7.6 m) Wet	17' (5.1 m) Dry 32' (9.5 m) Wet	20' (6.1 m) Dry 32' (9.8 m) Wet	15' (4.6 m) Dry 25' (7.62 m) Wet	15' (4.6 m) Dry 32' (9.8 m) Wet	15' (4.6 m) Dry 25' (7.62 m) Wet	9' (2.7 m) Dry 27' (8.2 m) Wet
PUMP F	Cleaning / Sanitizing Methods	Clean Out of Place (COP)	Clean Out of Place (COP)	Clean Out of Place (COP)	Clean Out of Place (COP)	Clean Out of Place (COP)	Clean In Place (CIP)	Clean In Place (CIP)	Clean In Place (CIP)	Clean In Place (CIP)
M PU	Maximum Temperature, °F (°C)	275°F (135 C)	275°F (135°C)	275°F (135°C)	275°F (135°C)	275°F (135°C)	275°F (135°C)	275°F (135°C)	220°F (104°C)	220°F (104°C)
IRAG	Wetted Casting Material	316 Stainless Steel	316 Stainless Steel	316 Stainless Steel	316 Stainless Steel	316 Stainless Steel	316 Stainless Steel	316 Stainless Steel	316 Stainless Steel	316 Stainless Steel
DIAPHRAGM	Wetted Casting Surface Finish, Microinches (Micrometers)	Ra 150 μ-in (3.81 μ-m) Electro-Polished	Ra 150 μ-in (3.81 μ-m) Electro-Polished	Ra 150 μ-in (3.81 μ-m) Electro-Polished	Ra 150 μ-in (3.81 μ-m) Electro-Polished	Ra 150 μ-in (3.81 μ-m) Electro-Polished	32 μ-in (Ra 0.8 μ-m) Polished	32 μ-in (Ra 0.8 μ-m) Polished	32 μ-in (Ra 0.8 μ-m) Polished	32 μ-in (Ra 0.8 μ-m) Polished
TYPICAL	Air Section Material Options	Polypropylene (Standard) Nickel Plated Aluminum (Optional)	Nickel Plated Aluminum (Standard) Propylene (Optional)	Nickel Plated Aluminum (Standard)	Nickel Plated Aluminum (Standard) Stainless Steel (Optional)	Nickel Plated Aluminum (Standard) Stainless Steel (Optional)	Nickel Plated Aluminum (Standard)	Nickel Plated Aluminum (Standard) Stainless Steel (Optional)	Nickel Plated Aluminum (Standard)	Nickel Plated Aluminum (Standard) Stainless Steel (Optional)
	Diaphragm Material Options	Hytrel, FDA Santoprene <sup>®</sup> , 2-Piece PTFE, IP Bonded PTFE	Hytrel, FDA Santoprene <sup>®</sup> , 2-Piece PTFE, IP Bonded PTFE	Hytrel, FDA Santoprene <sup>®</sup> , 2-Piece PTFE, IP Bonded PTFE	Hytrel, FDA Santoprene®, 2-Piece PTFE, IP Bonded PTFE	Hytrel, FDA Santoprene <sup>®</sup> , 2-Piece PTFE, IP Bonded PTFE	Hytrel, FDA Santoprene <sup>®</sup> , 2-Piece PTFE, IP Bonded PTFE	Hytrel, FDA Santoprene <sup>®</sup> , 2-Piece PTFE, IP Bonded PTFE	IP Bonded PTFE (3A Approved)	IP Bonded PTFE (3A Approved)
	Diaphragm Styles	Versa-Rugged, Tef-Matic, FUSION	Versa-Rugged, Tef-Matic, FUSION	Versa-Rugged, Tef-Matic, FUSION	Versa-Dome, Versa-Rugged, Tef-Matic, FUSION	Versa-Dome, Versa-Rugged, Tef-Matic	Versa-Rugged, Tef-Matic, FUSION	Versa-Dome, Versa-Rugged, Tef-Matic	FUSION	FUSION
	Shipping Weight	17 lbs. (7.7 kg)	36 lbs. (16.3 kg)	57 lbs. (25.85 kg)	106 lbs. (48.1 kg)	189 lbs. (86 kg)	75 lbs. (34 kg)	125 lbs. (56.7 kg)	75 lbs. (34 kg)	125 lbs. (56.7 kg)





### **DIMENSIONS:** Tolerance: ±1/8" (±3mm)

	A	В	O	D	Е	
PUMP MODEL	Height	Width	Depth	Base to Center Suction	Base to Center Discharge	
E5	10.4"	8.12"	6.25"	.98"	9.42"	
	(264.4 mm)	(206.3 mm)	(158.8 mm)	(25 mm)	(240.3 mm)	
E1	14.54"	10.72"	8"	1.65"	13.7"	
ATEX	(369.3 mm)	(272.3 mm)	(204.7 mm)	(42 mm)	(348.6 mm)	
E4	17.31"	16.51"	11.43"	2.5"	17.31"	
	(440 mm)	(419 mm)	(290 mm)	(64 mm)	(440 mm)	
E2	26.22"	17.18"	13.62"	1.72"	24.72"	
	(666 mm)	(436.3 mm)	(346 mm)	(43.6 mm)	(627.8 mm)	
E3	32.01"	21.54"	16.96"	2.31"	29.76"	
	(813 mm)	(547 mm)	(430.6 mm)	(58.7 mm)	(755.9 mm)	
E4	31.55"	18.57"	15.7"	9.8"	29.8"	
	(801.4 mm)	(472 mm)	(399 mm)	(249 mm)	(757 mm)	
E2	34.7"	18.57"	17.1"	6.97"	32.63"	
	(881.5 mm)	(472 mm)	(434 mm)	(177 mm)	(829 mm)	

Note: See service manual for complete specifications.

Tef-Matic is the two piece PTFE.

Santoprene® is a registered tradename of Exxon Mobil Corp.

## FOA COMPLIANT FOOD PROCESSING PUMPS

Features & Benefits

Versa-Matic is a leader in diaphragm and materials technologies. Since releasing the patented extended life Versa-Dome™ diaphragm and TPE-XL (Santoprene®), both AODD industry firsts, Versa-Matic has been known as an innovative solutions provider. This tradition continues with the release of the FUSION™ PTFE bonded product offering.



## J FUSION™ Technology

#### **Extended Flex Life**

- Oversized integrated plate supports nearly 50% of the diaphragm through the entire dynamic motion
- No outer plate to wear diaphragm or to trap abrasive particles
- Deflection ridges prevent flex points and eliminate radial cracking
- Back up ribs support and guide the diaphragm with each flex

#### No Leak Paths

- No center hole or torque required, superior leak free operation & installation Hygienic / Cleanability
- No outer plate to trap particles for easy cleaning and sanitation

#### Sizes Available:

½", 1", 1½" and 2" diaphragms



#### **Extended Flex Life**

- Dome shape allow the diaphragm to roll, spreading the wear across the entire face
- No complex angles to create stress / wear points
- Low start up pressure reduces diaphragm stress
- Dome shape delivers full stroke and excellent displacement, creating flow with less strokes compared to competitive alternatives (Wilden® UF)

#### Ease of Installation

• The flexible dome shape makes them simple to invert and install without the use of special tools or pry bars

#### Interchangeable Upgrade

• 2" and 3" kits are available to upgrade the performance of Wilden® pump units Sizes Available:

2" and 3" diaphragms

## VERSA-RUGGED™ Technology

#### Solids and Slurries Handling

- The oversized outer plates leave less diaphragm exposed to solids in fluid
- Preferred for high suction lift & positive suction conditions
- Support from large diaphragm plates increases flex life in many poor operating conditions

#### Interchangeable

• 1½", 2", and 3" diaphragms fit into many Wilden® pump units

#### Sizes Available:

• ½", 1", 1½", 2" and 3" diaphragms

Please consult your distributor or factory experts for additional details.

## COMPETITIVE INTERCHANGEABILITY

Pumps, Parts & Upgrade Air Sections

## Displacing Wilden' Saniflo' Series



**Dimensional Interchange** Seamless installation into



 Same footprint and centerline porting dimensions as Wilden® 1 1/2", 2" and 3" Original Series Sani-Flo™ Series pumps

#### **IMPORTANCE**

• Eliminates the cost of pump installation (repiping / foot pad)

#### BENEFIT

 Seamless, low cost transitions when converting Wilden's installed base over to value-added Versa-Matic pump units

Wilden® and Saniflo™ are registered tradenames of Wilden Pump and Engineering Company, a Dover Resources Company. Versa-Matic and its products are not affiliated with Wilden Pump and Engineering Company, All original equipment manufacturers' names, colors, pictures, descriptions and part numbers are used for identification purposes only.

## Air Section Upgrade Kits for Wilden® Pumps



Air Section (1½", 2" and 3" Units)

Air Section Conversion Kit (Conversion Centers, Diaphragms and Plates)







### **VALUE**

- Complete Elima-Matic air section assembly
- Consistent air section design concept
- Low cost rebuild options (air / pilot valve)

#### **IMPORTANCE**

- Simple. low cost conversion or update option versus traditional pump rebuild or complete pump sale
- Consistent design compared to Wilden®
- Elima-Matic air valve system delivers overall low cost of ownership

#### **BENEFIT**

- Save time and labor compared to purchasing
- Reduced parts inventory, product complexity and training required with consistent air system design

## Quality Replacement Parts that fit Wilder® Pumps



- Valve Seals Clamps
- Valve Balls

Diaphragms

- Fluid Chambers
- Plates
- Air Valves
- Manifolds
- Seals

- Mufflers
- Shafts
- Bushings Center Blocks
- Pump Accessories
- FRL Units Pulsation Dampeners
- Liquid Level Controllers
- and other essential items



#### **VALUE**

- Supplying parts that fit Wilden® pumps since 1983 Most parts ship in 72 hours or less

### **IMPORTANCE**

- Experts in supplying OEM parts for Versa-Matic and aftermarket parts that fit Wilden®
- Great delivery, expert service, competitive pricing


#### BENEFIT

- Save time and money on AODD pump parts
- One stop shopping for pumps and parts
- Reduced parts inventory



## ADDITIONAL VALUE ADDED PRODUCTS

Versa-Matic offers a complete line of air operated double diaphragm pumps ranging from  $\frac{1}{4}$ " – 3", in a wide array of different styles and materials to handle virtually any application.





#### **Metallic Bolted**

The robust bolted design ensures a positive seal when pumping thin, low viscosity and / or hazardous products safely and reliably. Available in aluminum, cast iron, stainless steel, and alloy c to meet the most demanding applications. Flows up to 273 gpm (1,033 lpm).



#### Non-Metallic Bolted

When chemical resistance is paramount, leak-free non-metallic bolted units are the clear choice. Available in polypropylene, PVDF, conductive acetyl and conductive polypropylene. They can handle even the most aggressive chemistries safely. Flows up to 238 gpm (901 lpm).



#### 2:1 High Pressure

If discharge pressure over 125 psi (8.6 Bar) is required, consider 2:1 ratio pump units which can provide pressures up to 238 psi (16.4 Bar). Perfect for long vertical runs, filter press feed, or other high pressure applications.



- Quickly locate pump information
- Review Chemical Compatibility
- Flip through the latest literature
- Watch helpful training videos
- Access our portal and website



#### **Accessories**

To protect your investment, consider adding:

- Filter / Regulator (clean dry air)
- Leak Detector (safety / pump control)
- Surge Suppressor (reduce fluid pulsation)
- Pneumatic Liquid Level Control (sump / pit level control)



Scan the QR code above or visit our Mobile App: versamatic.com/mobileapps

#### Quickly access:

- Training videos
- Operation manuals
- Repair kits look up
- Chemical compatibility guide and other tools



### Kits

Complete pump rebuild kits are available to make ordering and repair quick and easy. Receive all necessary items for a complete repair in one package to avoid unnecessary downtime.

Wilden® is a registered tradename of Wilden Pump and Engineering Company, a Dover Resources Company. Versa-Matic and its products are not affiliated with Wilden Pump and Engineering Company.

Jyn.



#### Distributed By:









©Copyright 2015 Warren Rupp, Inc. All Rights Reserved.